

Dog Bowl Optional

#### Suitable Locations

- •Significant parks and gardens.
- •Informal parks and community recreation reserves.
- •Dog Off-Leash Parks- Optional dog bowl required.

#### **Dimensions**

■1006 High x 153 Diameter column

## Material

Aluminium powder coated 'Dulux' Anotec XT dark grey 51275 matte. 'PRESS' Wording to be colour yellow.

## Installation

Construct concrete paving or 1500x1000 concrete pad with provision for water supply and drainage. Plumbing to be undertaken in accordance with Australian Standards. Provide a separate shut off valve and pressure reducing valve in a lockable plastic valve box adjacent to the drink fountain.
 Fix to pavement with 4 No. M10 galvanised chemset anchors at each fixing point as shown in installation details. Not to be tamper proof. Ensure drink fountain is installed plumb.

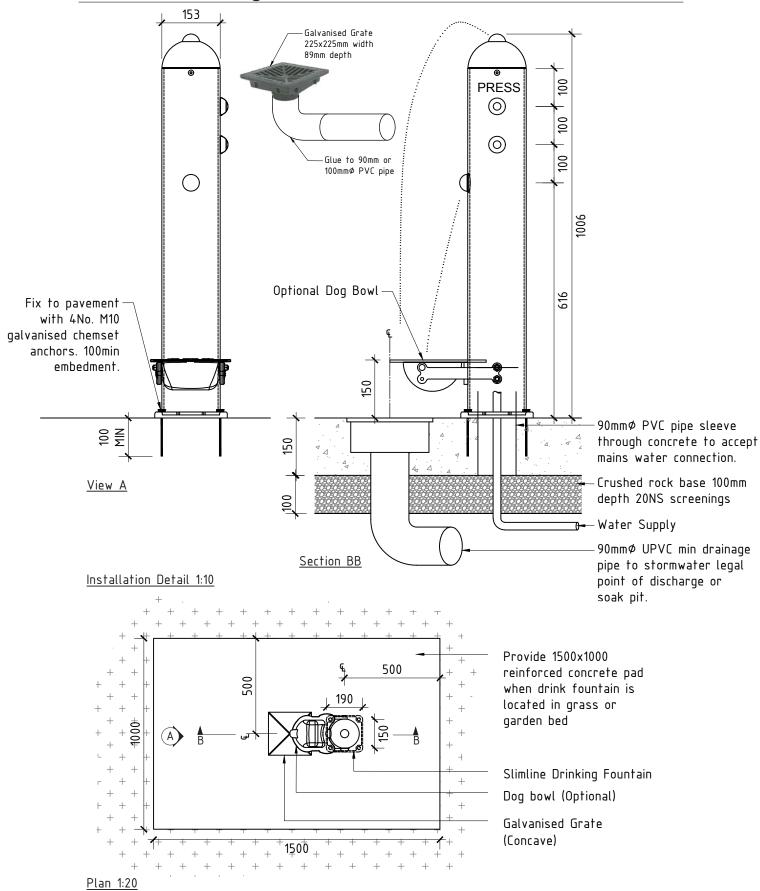
## Maintenance

- •Clean as required.
- •Paint to be touched up when chipped or damaged.

# Product & Supplier

■ Terrain Group Pty Ltd.







Suitable Locations

- Activity Centres & Streetscapes
- Significant Parks & Gardens
- Sporting Reserves

**Common Locations** 

• Arrabri and Staley Gardens.

**Dimensions** 

■ 450Ø bowl / 265Ø base plate with pre-drilled holes / 520mm extension area with 570mm clearance above ground.

Material

- ■Bowl & Mesh cover: Stainless steel.
- •Bubbler: Stainless steel.
- ■Column: 150Ø mild steel pipe hot dipped galvanised.
- Finish: Powdercoat to Council requirement.

Installation

- Construct concrete footing with provision for water supply and drainage.

  Plumbing to be undertaken in accordance with relevant Australian Standards.
- Fix base plate to pavement with 4No. M10 galvanised chemset anchors at each fixing point as shown in Installation Details.
- •Ensure drinking fountain is installed plumb.

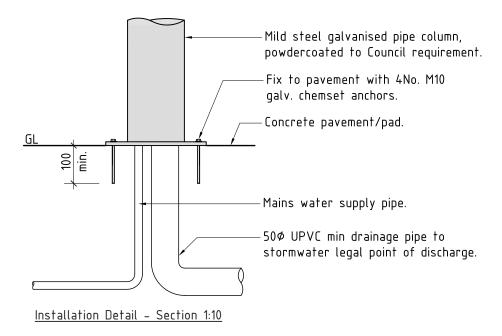
Maintenance

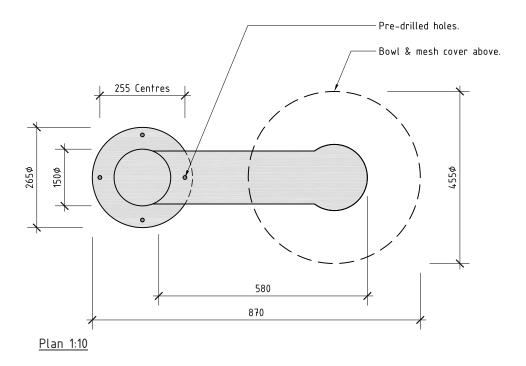
- •Clean as required.
- •Paint to be touched up when chipped or damaged.

Product & Supplier

•Cascade Drinking Fountain GOV 64WCA by Furphy Foundry











Suitable Locations • Informal Parks & Community Recreation Reserves

■ Sporting Reserves

**Common Locations** • Gracedale Park & Cheong Park.

**Dimensions** ■ 125x125x900mm above ground.

Material • Recycled plastic square bollard in grey.

•Stainless steel bubbler.

•Stainless steel spring loaded side tap is optional.

Installation • Fix drinking fountain into concrete footing with provision for water supply as

shown in Installation Detail.

• A drain is required at the foot of the drinking fountain if a side tap is used.

•Plumbing to be undertaken in accordance with relevant Australian Standards.

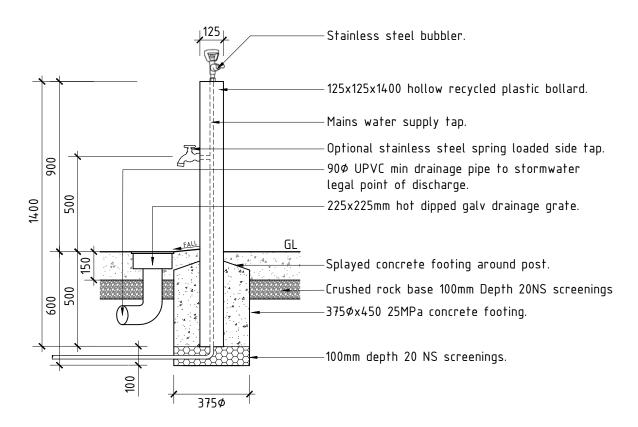
Ensure drinking fountain is installed plumb.

Maintenance • Graffiti is removable from plastic elements with 'Solvit Citrus Clean'.

•Stainless steel bubbler and side tap clean as required.

**Product & Supplier** • Drinking Fountain DF-BC (DF-BCST with side tap) by Replas.





<u>Installation Detail - Section 1:20</u>

